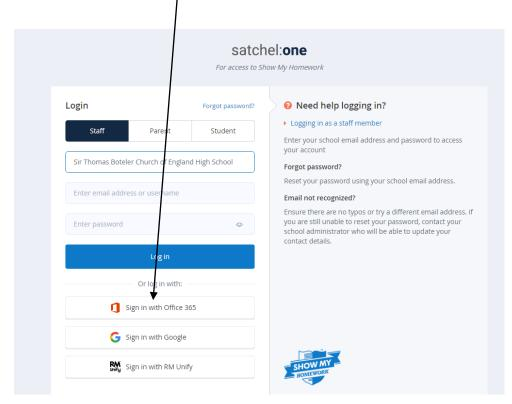
Show My Homework Logon Instructions Using a Windows or Apple PC/Laptop

- Open Google Chrome, you must use Google Chrome. You must not use Microsoft IE or Microsoft Edge on Windows or Safari on Apple. If you do not have Chrome installed, then you must download and install Google Chrome.
- Enter the word Boteler in the search field and open the Sir Thomas Boteler
 Church of England High School Web site, <u>www.boteler.org.uk</u>
- 3. Click on the SHOW MY HOMEWORK link

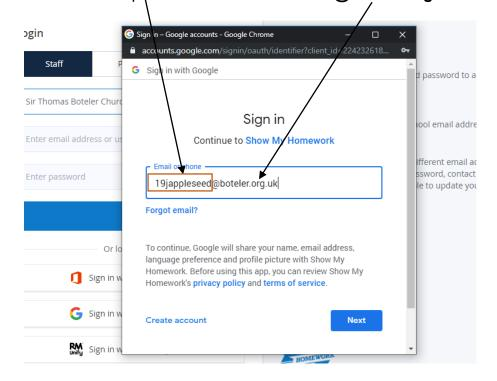




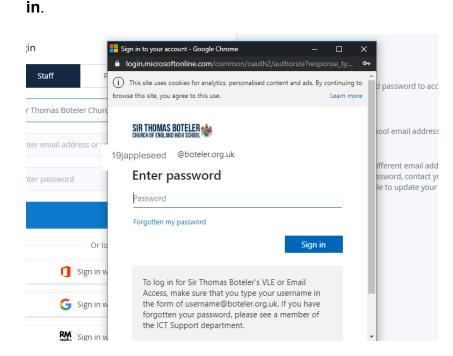


4. Click on the Sign in with Office 365 link

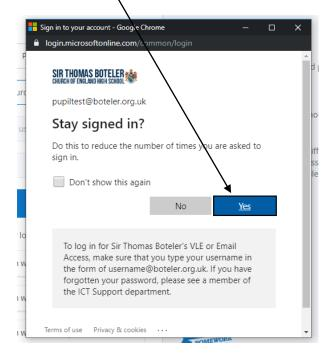
5. Enter your **user name**, this is the name that you have been given to login to the school computers. You must then enter **@boteler.org.uk**. Click **Next**.



6. Enter the password that you use to access the school computers. Click Sign



7. Click on the Yes button



8. And that's it! You are logged in. If your parent/carer is unable to access Show My Homework, come down to the ICT Office and someone will print off a sheet with the required information and Pin Code.